

1

Here are some simple how-to's

Step I: make a list of what you will teach for the year (or semester).

3

4

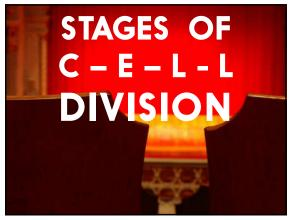
Step 2: connect each item to a punny description, a theme, or a quote Step 3: add a great image (and use fun fonts)

5

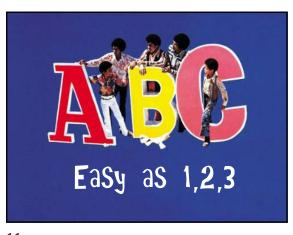
6

Step 4: print it out, laminate it, and hang it up on the wall

And now for some examples

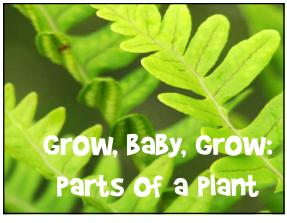


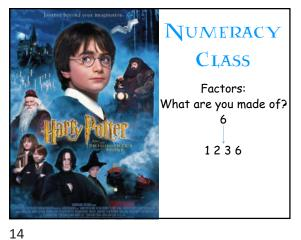






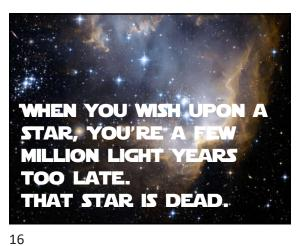
11 12





13





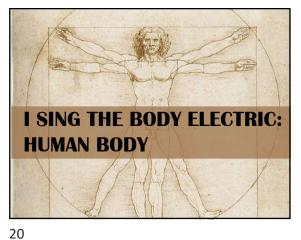
15

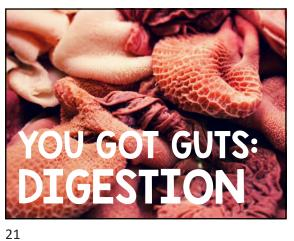


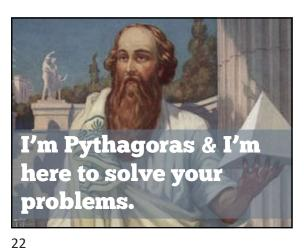


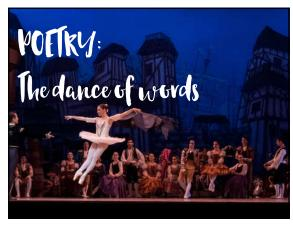
17 18

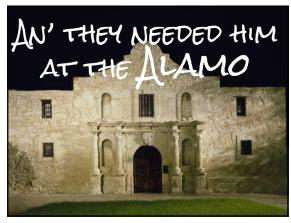
















25





27





29 30

